









Model Number

RLK91-6-IR/25/31/115

Retroreflective sensor with 5 m fixed cable

Features

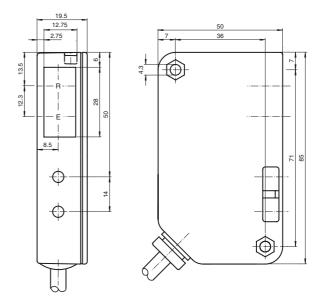
- Retroreflective sensor for singlebeam closing edge protection
- Narrow housing suitable for small gaps
- Sturdy plastic housing
- Various possibilities for mounting
- Version with infrared light
- Version with AC/DC power supply

Product information

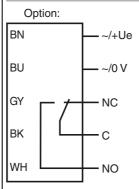
Concentration on the essentials is the hallmark of the 91 series. As ac/dc supply devices, these economical, reliable and easy-to-use photoelectric sensors can be used almost universally. Their narrow design means that they can be used in any environ-

The single-beam photoelectric sensors of the 91 series are suitable for closing-edge monitoring for elevators, barriers and doors, as well as for object detection and object tracking in material handling systems.

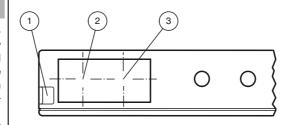
Dimensions



Electrical connection



Indicators/operating means



	1	Functional display	red
	2	Optical axis Receiver	
	3	Optical axis Transmitter	

1

Technical data

General specifications

Effective detection range 0 ... 6 m 0 ... 6 m Reflector distance 9 m Threshold detection range H85-2 reflector Reference target

LFD Light source

Light type modulated infrared light

Diameter of the light spot approx. 230 mm at a distance of 6000 mm approx. 2.5

Angle of divergence Ambient light limit 90000 Lux

Functional safety related parameters

1083.4 a $MTTF_d$

Indicators/operating means

Function indicator LED red, flashes when falling short of the stability control

Electrical specifications

Rated operating voltage U_e 96 ... 240 V AC Power consumption P_0 12 VA

Contact ratings

according to UL 508 1/8 HP, 1.9 FLA, 240 V AC, Pilot Duty Code D150 6,000 1.5 FLA, 120 V AC, Pilot Duty 30,000 0.8 FLA, 240 V AC, Pilot Duty 30,000

Output

Switching type light on Signal output Weak current relay, 1 alternator Switching voltage max. 240 V AC

Switching current 2.5 A / 240 V AC Switching power max. 120 W / 600 VA

25 Hz Switching frequency f Response time 20 ms

Ambient conditions

Ambient temperature -20 ... 55 °C (-4 ... 131 °F) Storage temperature -20 ... 75 °C (-4 ... 167 °F)

Mechanical specifications

IP65 Degree of protection

Connection 5 m fixed cable

Material Housing

Luran® Luran® Optical face 100 g Mass

Compliance with standards and directives

Standard conformity

EN 60947-5-2:2007 Product standard

IEC 60947-5-2:2007

Approvals and certificates

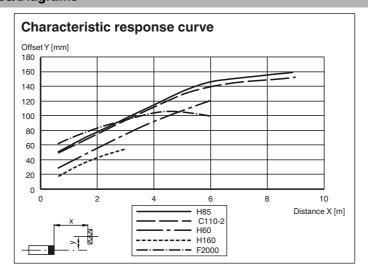
UL approval cUL us Listed

For overcurrent protection, install a fuse with a rated current of

max. 5 A and min. 240 V AC

CCC approval Certified by China Compulsory Certification (CCC)

Curves/Diagrams



Typical applications

- Closing-edge monitoring for elevators, barriers and industrial doors
- Detecting and tracking objects in material handling

Detection area



Accessories

OMH-91

Mounting bracket

REF-H50

Reflector, rectangular 51 mm x 61 mm, mounting holes, fixing strap

REF-H60-2

Reflector with mounting holes

REF-H85-2

Reflector, rectangular 84.5 mm x 84.5 mm, mounting holes

REF-H160

Reflector, rectangular 60 mm x 18 mm, mounting holes

REF-H180

Reflector, rectangular 180 mm x 40 mm, mounting holes

REF-C110-2

Reflector, round ø 84 mm, central mounting hole

OFR-100/100

Reflective tape 100 mm x 100 mm

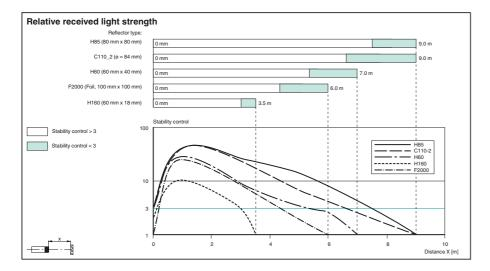
Reflector Weather Cap

Weather hood for series reflector

Other suitable accessories can be found at www.pepperl-fuchs.com

PEPPERL+FUCHS

419076_eng.xml Release date: 2015-08-31 09:40



Operating principle

The retroreflective sensor contains the transmitter and receiver in a single housing. The light from transmitter is beamed back from a reflector to the receiver. If an object interrupts the light beam the switching function is initiated.