90

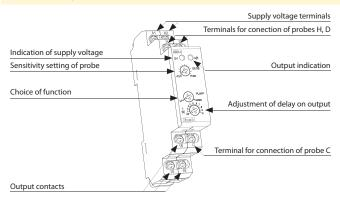


EAN code HRH-5: 8595188136396

Technical parameters	HRH-5
Functions:	2
Supply terminals:	A1 - A2
Voltage range:	24 240 V AC / DC (AC 50 - 60 Hz)
Input:	max. 2 VA
Toleration of voltage range:	-15 %; +10 %
Measuring circuit	
Sensitivity (input resistance):	adjustable in range 5 k $\Omega$ - 100 k $\Omega$
Voltage n electrodes:	max. AC 3.5 V
Current in probes:	AC < 0.1 mA
Time response:	max. 400 ms
Max. capacity of probe cable:	800 nF (sensitivity 5kΩ),
	100 nF (sensitivity 100 kΩ)
Time delay (t):	adjustable, 0.5 -10 sec
Time delay after switching on (t1):	1.5 sec
Accuracy	
Accuracy in setting (mech.):	± 5 %
Output	
Number of contacts:	1x changeover / SPDT (AgNi / Silver Alloy)
Current rating:	8 A / AC1
Switching voltage:	2000 VA / AC1, 240 W / DC
Switched voltage:	250 V AC1 / 24 V DC
Mechanical life (AC1):	1x10 <sup>7</sup>
Electrical life:	1x10 <sup>5</sup>
Other information	
Operational temperature:	-20 °C to 55 °C (-4 °F to 131 °F)
Storing temperature:	-30 °C to 70 °C (-22 °F to 158 °F)
Electrical strenght:	3.75 kV (supply - sensors)
Operational position:	any
Mounting:	DIN rail EN 60715
Protection degree:	IP40 from font panel / IP10 terminals
Overvltage category:	н.
Pollution degree:	2
Profile of connecting wires	max. 2x 2.5, max. 1x 4 /
(mm²):	with sleeve max. 1x 2.5, max. 2x 1.5 (AWG 12)
Dimensions:	90 x 17.6 x 64 mm (3.5″ x 0.7″ x 2.5″)
Weight:	72 g (2.5 oz.)
Standards:	EN 60255-6, EN 61010-1
Recommended measuring probes:	see pg. 100

- Relay is designed for monitoring levels in wells, basins, reservoirs, tanks...
- In one device you can choose the following configurations:
  one-level switch of conductive liquids (by connecting H and D)
  two-level switch of conductive liquids.
- One-state device monitors one level, two-state device monitors two levels (switches on one level and switches off on another level).
- Choice of function PUMP UP, PUMP DOWN.
- Adjustable time delay on the output (0.5 10s).
- Sensitivity adjustable by a potentiometer (5 100 k $\Omega).$
- Measuring frequency 10 Hz prevents polarization of liquid and raising oxidation of measuring probes.
- Galvanically separated supply voltage UNI 24.. 240 V AC/DC.
- Output contact 1x changeover/SPDT 8A/250V AC1.
- 1-MODULE, mounting onto DIN rail.

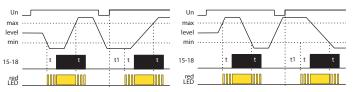
## **Device description**



## Function

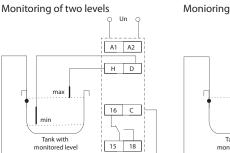
Function PUMP UP

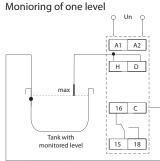
Function PUMP DOWN



Relay is designated for monitoring of levels of conductive liquids with possibility of functions: PUMP UP or PUMP DOWN. To prevent polarization and liquid electrolysis of liquid, and undesirable oxidation of measuring probes, alternating current is used. For measuring use three measuring probes: H- upper level, D- lower level, C - common probe. In case you use a tank made of a conductive material, you can use it as probe C. In case you require monitoring of one level only, it is neccessary to connect inputs H and D and connect them to one probe - in this case sensitivity is lowered by half (2.5.. 50 kΩ). Probe C can be connected with a protective wire of supply system (PE). To prevent undesirable switching out output contacts by various influences (sediment on probes, humidity...) it is possible to set sensitivity of the device according to conductivity of monitored liguid (corresponding to "resistance" of liquid) range 5 up to 100 kΩ. To reduce infuences of undesirable switching of output contacts by liquid gorgle in tanks, it is possible to set delay of output reaction 0.5 - 10s.

## Connection





## Symbol

